



PROJECT MANAGEMENT

Creating Budget Forecast



PROJECT BUDGET FORECAST RECORDS

Project Budget Forecast records are used to document the anticipated cost of a project. Forecasts can be made periodically during the project as conditions and expectations change.

The Project Budget Forecast records are an estimated amount, which can be above or below the original estimated cost of the project. The forecast is based on analysis of factors that are involved in the project and is used to track changing projections. All forecasts use the same currency that is used for the project that the budget belongs to.

A Project Budget Forecast should be createdn a <u>quarterly</u> basis to anticipate or prepare for the upcoming quarter. You can also create a new Budgetrecast anytime a substantial change occurs on the project, such as supply chain changes or third contractor issues.

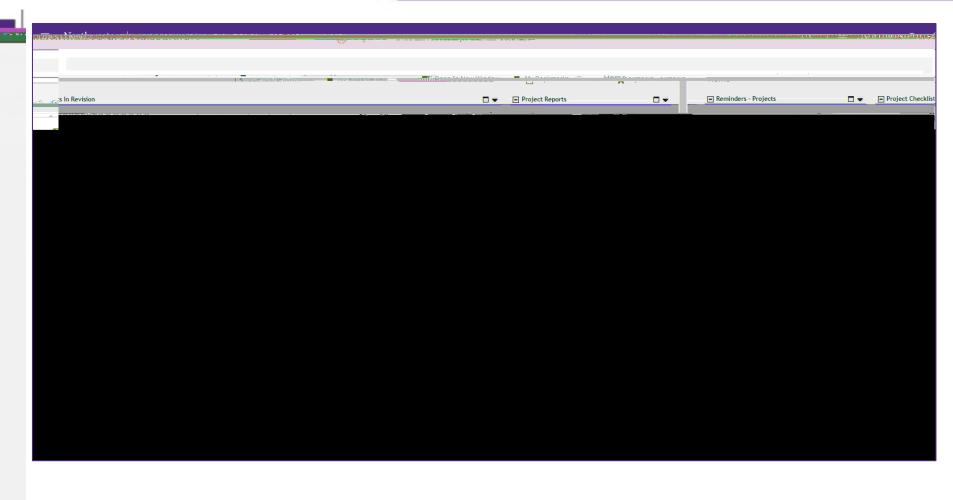


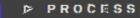


™To begin, access the Facilities
Connect Home Screen

TMIn order to review Project Financials as outlined in this job guide, the project must:

- a. Be an existing project, already created in Facilities Connect.
- b. Have its Project Category selected as Capitalized and include a capital chartstring.





PIMIR O'RITA'N T



▼ PROCESS

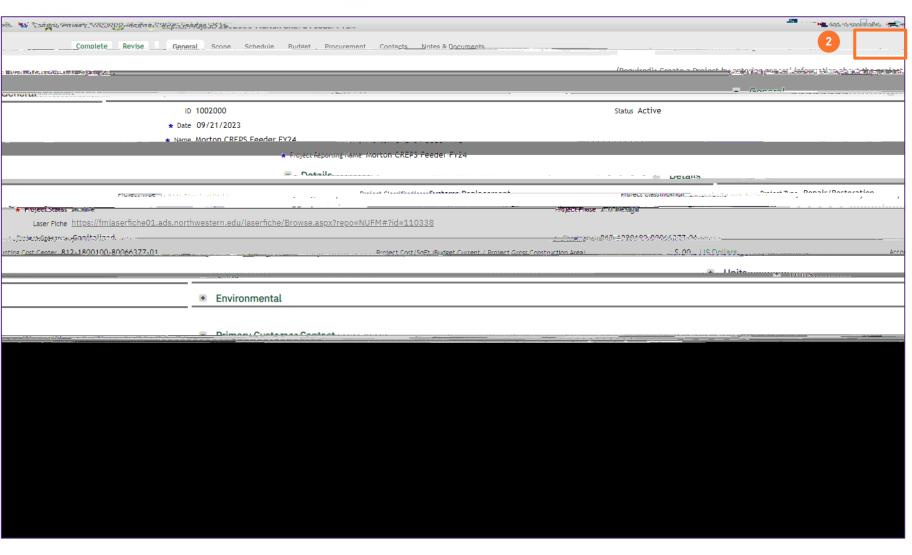
Project Focus by clicking an the Poject Project Projec

▶ IMPORTANT









75 🖺

25 🙉

Add lo bookmarks Frint Print

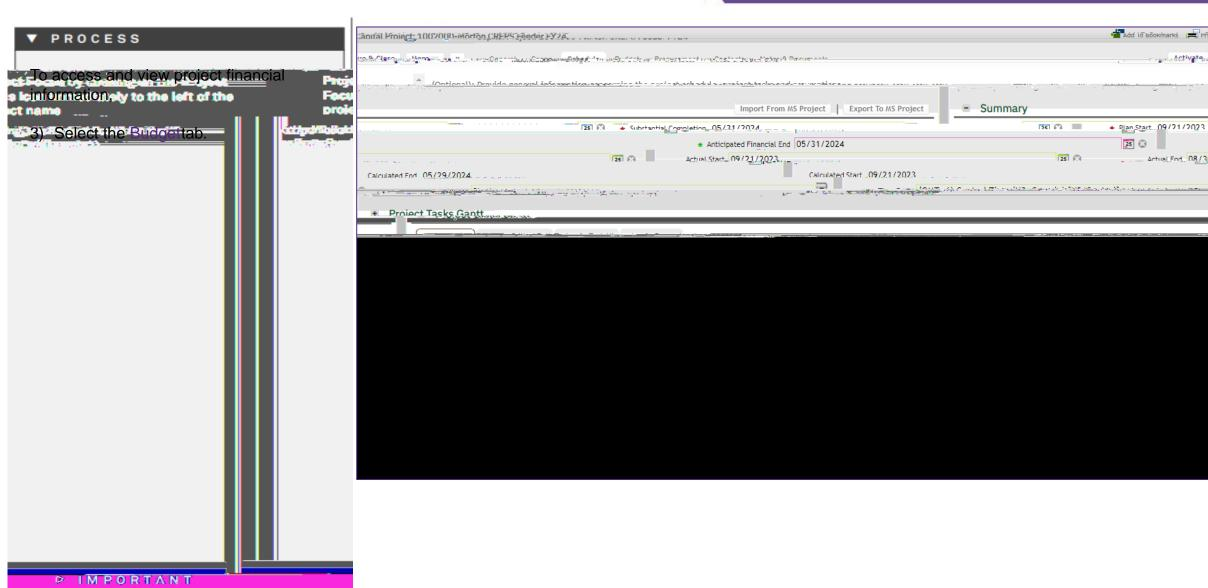
◆ Plan Start. 09/21/2023

____ Actual Fnd 08/30/2024

25 🕃

and Activate ... Saverage





Scroll down to the Project Budget section. It provides alrecord of project budget updates; this includes the creation of the original project budget as well as budget changes and Baseline Budget. Each update includes the date entered.

- 4) Click on the Add button.
- 5) Select Project Budget Forecast from the dropdown.

<<Upon clicking, Project Budget Forecast record will open in a new window>>




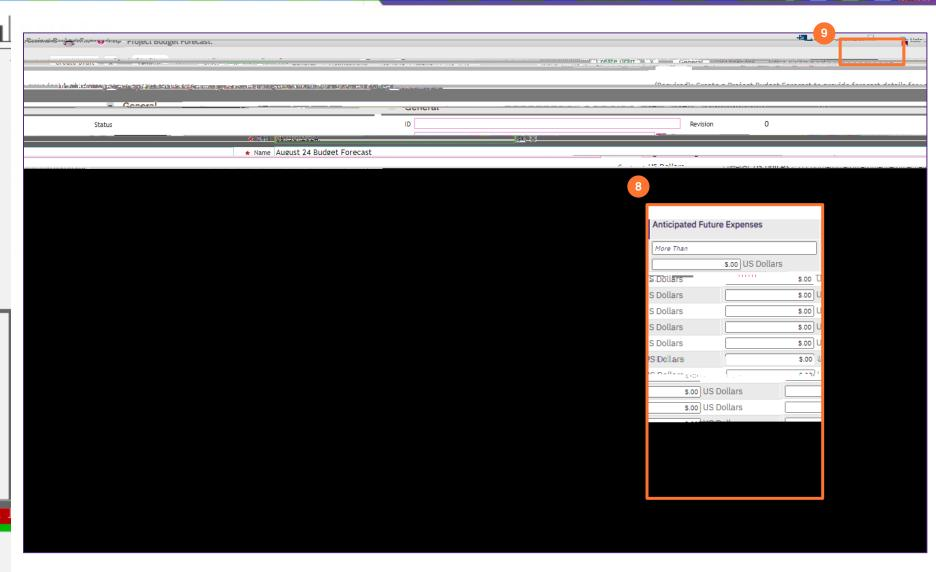


Y PROCESS

To create a new Project Budget Forecast (cont.),

- 8) Fill in the Anticipated Future Expenses for each Chartstring.
 - This represents the amount that is <u>left</u> to spend based on the Baseline Budget.
 - Note: this column has been made to default to \$0.00 for all Items when "Pull from Baseline" is used.
- 9) Click the Create Draft button to create the Budget Forecast.







▼ PROCESS

Project Focus by clicking an the Poject Project Projec

▶ IMPORTANT





Y PROCESS

Once back on the Budgettab,

LIMP-ODDS WINT

- 11) Click on the Savebutton to update the record view.
- 12) The Project Budget Forecast will also appear as Issued under the Project Budget section.

